


# **QuRouter X11M**

QuRouter X11M is a robust outdoor LTE Cat 6 router with embedded concurrent dual band AC Wi-Fi Access Point/Hotspot for mobile and fixed installations. Equipped with Dual-SIM, Bluetooth LE and GPS/GNSS. RUTX11. Integrated with high power directional LTE MIMO 2x2 antenna and omnidirectional antennas to all other wireless interfaces. This device is perfect for advanced Industrial applications. Quad Core ARM Cortex A7 717 MHz CPU and 256 MBytes DDR3 RAM assures smooth VPN data acquisition.





## ANTENNA

## SOLUTION

Use LTE router wherever you want

Maximize your signal with QuWireless antennas It is all-in-one, you are good to go



MOBILE	
Mobile module	4G (LTE) – Cat 6 up to 300 Mbps, 3G – Up to 42
	Mbps
Supported frequency bands	4G (LTE-FDD): B1 (2100 MHz), B3 (1800 MHz), B5
	(850 MHz), B7 (2600 MHz), B8 (900 MHz), B20 (800
	MHz), B28 (700 MHz), B32* (1500 MHz)
	4G (LTE-TDD): B38 (2600 MHz), B40 (2300 MHz),
	B41 (2500 MHz)
	<b>2xCA</b> : B1+B1/B5/B8/B20/B28
	B3+B3/B5/B7/B8/B20/B28
	B7+B5/B7/B8/B20/B28
	B20+B32*
	B38+B38
	B40+B40
	B41+B41
	<b>3G</b> : B1 (2100 MHz), B3 (1800 MHz), B5 (850 MHz),
	B8 (900 MHz)
	* LTE-FDD B32 supports Rx only and in 2xCA they
	are only used for secondary component carrier.
	<ul> <li>Other supported bands on demand – please ask</li> </ul>
	US
SIM switch	2 SIM cards, auto-switch cases: weak signal, data
	limit, SMS limit, roaming, no network, network
	denied, data connection fail, SIM idle protection
	(planned)
APN	Auto APN
Bridge mode	Direct connection (bridge) between mobile ISP and
	device on LAN
Status	Signal strength, SINR, RSRP, RSRQ, Bytes
	sent/received
SMS	SMS status, SMS configuration, send/read SMS via
	HTTP POST/GET, Email to SMS, SMS to Email, SMS
	to HTTP, SMS to SMS, SMS auto reply, scheduled
	SMS (planned), SMPP (planned)
Black/White list	Operator black/white list
Multiple PDN (planed)	Possibility to use different PDNs for multiple
	network access and services

WAN	1x WAN port (can be configured as LAN)
	10/100/1000 Mbps, compliance with IEEE 802.3, IEEE
	802.3u, 802.3az standards, supports auto MDI/MDIX
	crossover
LAN	3x LAN ports, 10/100/1000 Mbps, compliance with
	IEEE 802.3, IEEE 802.3u, 802.3az standards, supports
	auto MDI/MDIX crossover
NETWORK	
Routing	Static routing, Dynamic routing (BGP, OSPF v2, RIP
	v1/v2, EIGRP, NHRP)
Network protocols	TCP, UDP, IPv4, IPv6, ICMP, NTP, DNS, HTTP, HTTPS,
	FTP, SMTP, SSL v3, TLS, ARP, VRRP, PPP, PPPoE,
	UPNP, SSH, DHCP, Telnet client, SNMP, MQTT, Wake
	on LAN (WOL)
VoIP passthrough support	H.323 and SIP-alg protocol NAT helpers, allowing
	proper routing of VoIP packets
Connection monitoring	Ping Reboot, Wget reboot, Periodic Reboot, LCP and
	ICMP for link inspection
Firewall	Port forwards, traffic rules, custom rules
DHCP	Static and dynamic IP allocation, DHCP Relay, Relayd
QoS (planned)	Traffic priority queuing by source/destination,
	service, protocol or port
DDNS	Supported >25 service providers, others can be
	configured manually
Network backup	VRRP, Mobile and Wired WAN options, each of
	which can be used as an automatic Failover
Load balancing	Balance Internet traffic over multiple WAN
	connections
Hospot	Internal/external Radius server, captive portal, built
	in customizable landing page
SSHFS (optional)	Possibility to mount remote file system via SSH
	protocol (not available in standard FW)
SECURITY	
Authetication	Pre-shared key, digital certificates, X.509 certificates
Firewall	Pre-configured firewall rules can be enabled via
	WebUI, unlimited firewall configuration via CLI;
	DMZ; NAT; NAT-T

DDOC provention (C)/NI flood protection (C) I attack
DDOS prevention (SYN flood protection, SSH attack
prevention, HTTP/HTTPS attack prevention), port
scan prevention (SYN-FIN, SYN-RST, X-mas, NULL
flags, FIN scan attacks)
Port based and tag based VLAN separation
Custom data limits for both SIM cards
Blacklist for blocking out unwanted websites,
Whitelist for specifying allowed sites only
Flexible access control of TCP, UDP, ICMP packets,
MAC address filter
Multiple clients and a server can run simultaneously,
12 encryption methods
DES-CBC, RC2-CBC, DES-EDE-CBC, DES-EDE3-CBC,
DESX-CBC, BF-CBC, RC2-40-CBC, CAST5-CBC, RC2-
64-CBC, AES-128-CBC, AES-192-CBC, AES-256-CBC
IKEv1, IKEv2, with 5 encryption methods for IPsec
(DES, 3DES, AES128, AES192, AES256)
GRE tunnel
Client/Server instances can run simultaneously
Proxy designed to add TLS encryption functionality
to existing clients and servers without any changes
in the program's code
Method of building scalable IPsec VPNs
SSTP client instance support
ID range 1-255
Supported functions 01, 02, 03, 04, 05, 06, 15, 16
Supported data formats 8 bit: INT, UINT; 16 bit: INT,
UINT (MSB or LSB first); 32 bit float (Big endian, Big
endian with byte-swapped, Little endian, Little
endian with byte-swapped)
HTTP/HTTPS, status, configuration, FW update, CLI,
troubleshoot, event log, system log, kernel log
Firmware update from server, automatic notification
SSH (v1, v2)
SSH (v1, v2) SMS status, SMS configuration, send/read SMS via

TR-069	OpenACS, EasyCwmp, ACSLite, tGem, LibreACS,
	GenieACS, FreeACS, LibCWMP, Friendly tech,
	AVSystem
SNMP	SNMP (v1, v2, v3), SNMP trap
JSON-RPC (planned)	Management API over HTTP/HTTPS
MQTT	MQTT Broker, MQTT publisher
RMS	Teltonika Remote Management System (RMS)

SYSTEM CHARACTERISTICS	
CPU	Quad-core ARM Cortex A7, 717 MHz
RAM	256 MB, DDR3
FLASH memory	256 MB SPI Flash

FIRMWARE / CONFIGURATION	
WEB UI	Update FW from file, check FW on server,
	configuration profiles, configuration backup
FOTA	Update FW/configuration from server
RMS	Update FW/configuration for multiple devices at
	once
Keep settings	Update FW without losing current configuration

FIRMWARE CUSTOMIZATION	
Operating system	RutOS (OpenWrt based Linux OS)
Supported languages	Busybox shell, Lua, C, C++
Development tools	SDK package with build environment provided

LOCATION TRACKING	
GNSS	GPS, GLONASS, BeiDou, Galileo and QZSS
Coordinates	GNSS coordinates via WebUI, SMS, TAVL, RMS
NMEA	NMEA 0183
Server software	Supported server software: TAVL, RMS
Mobile Network Geolocation	Get approximate device location on RMS based on
	mobile cell tower position (without using GPS)
Geofencing	Configurable multiple geofence zones

USB	
Data rate	USB 2.0
Applications	Samba share, custom scripts (planned)
External devices	Possibility to connect external HDD, flash drive,
	additional modem, printer (planned)
Storage formats	FAT, FAT32, NTFS
INPUT/OUTPUT	

Input	1x Digital Input	
Output	1x Digital Output	
Events	SMS, Email, RMS	

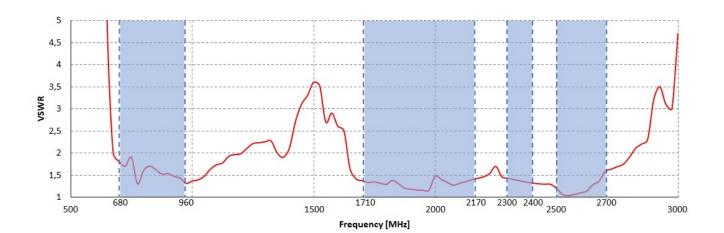
POWER	
Connector	4 pin industrial DC power socket (inside QuRouter
	enclosure, no access from outside of the product, to
	get access please install additional QuPS4)
Input voltage range	9 – 50 VDC, reverse polarity protection, voltage
	surge/transient protection
PoE (passive)	Passive PoE. Possibility to power up through LAN
	port, not compatible with IEEE 802.3af and 802.3at
	standards
Power consumption	11 W Max
PSU included	24V 0.8A Passive PoE with EU or UK or US power
	cord (QuPSU P248)

PHYSICAL INTERFACES (PORTS, LEDS, BUTTONS, SIM)	
Ethernet	4x RJ45 ports, 10/100/1000 Mbps (1x RJ45 with
	Passive PoE outside enclosure, 3x RJ45 inside
	enclosure - access from outside of QuRouter is
	possible after install additional QuRJ45)
I/O's	1 Digital Input, 1 Digital Output on 4 pin power
	connector (access to INPUT/OUTPUT connector after
	open enclosure of QuRouter or install QuGland /
	QuPS4 which is not included in set)
Status LEDs	Not visible from outside of enclosure, 3x connection
	status LEDs, 5x connection strength LEDs, 8x LAN
	status LEDs, 3x WAN status LEDs, 1x Power LED
SIM	2x SIM slots (Mini SIM - 2FF), 1.8 V/3 V, external SIM
	holders
Power	Passive PoE power support and 4 pin DC connector
	inside enclosure (to get access please install
	additional QuPS4)
USB	USB A port for external devices (access to USB
	connector after open enclosure of QuRouter or
	install QuGland which is not included in set)
Reset	Factory reset button (no access from outside of
	enclosure, to get access please install additional
	QuRST)

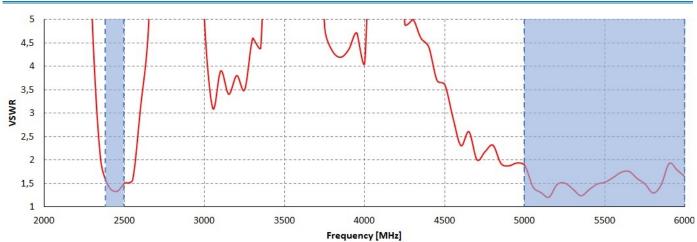
LTE SPECIFICATION	
FREQUENCY	0.694-0.96 GHz
	1.7 - 2.2 GHz
	2.2 - 2.7 GHz
Supported LTE bands	1, 2, 3, 4, 5, 6, 7, 8, 9, 10, 12, 13, 14, 15, 16, 17, 18, 19,
	20, 23, 25, 26, 27, 28, 29, 30, 33, 34, 35, 36, 37, 38,
	39, 40, 41, 44, 53, 65, 66, 67, 68, 69, 70, 71, 85
GAIN	0.694 - 0.96 GHz : 4 dBi
	1.7 - 2.2 GHz : 5 dBi
	2.2 - 2.7 GHz : 6 dBi
VSWR	<1.30, max <1.80
BEAMWIDTH	90°/90° ±30°
POLARIZATION	4x Vertical
IMPEDANCE	50 Ω
WI-FI SPECIFICATION	
FREQUENCY	2.40-2.50 GHz
	4.70 - 6.00 GHz
GAIN	6 dBi
	7 dBi
VSWR	<1.70, max <2.00
	<1.70, max <2.00
BEAMWIDTH	360°/25° +/- 5°
	360°/25° +/- 5°
POLARIZATION	Vertical
IMPEDANCE	50 Ω

### **MECHANICAL SPECIFICATION**

MATERIALS	ABS, aluminum, Fiberglass, galvanized steel
INGRESS PROTECTION	IP67
DIMENSIONS	272 x 276 x 96 mm
	10.71 x 10.87 x 3.78 inch
WEIGHT	1.88 kg
	4.15 lbs
OPERATING TEMPERATURE	From -40°C to 75°C
	From -40°F to 167°F



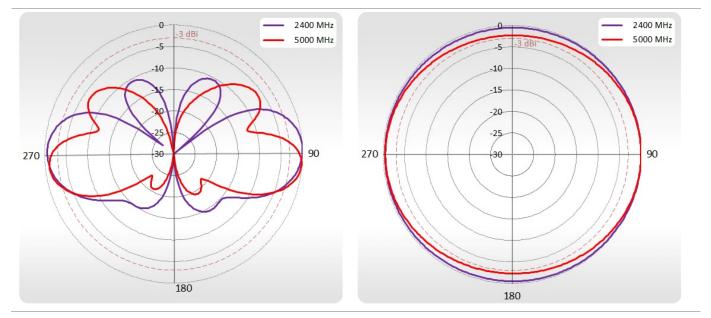
**WI-FI VSWR** 



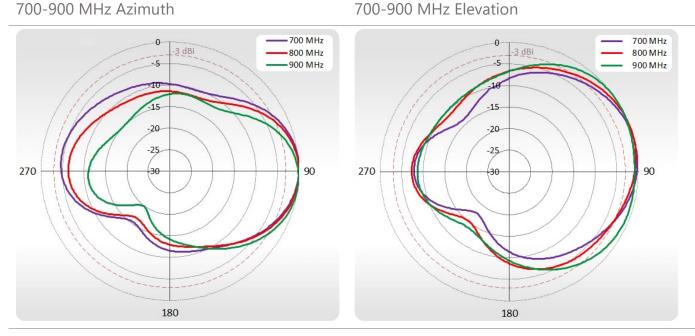
#### **WI-FI PLOTS**



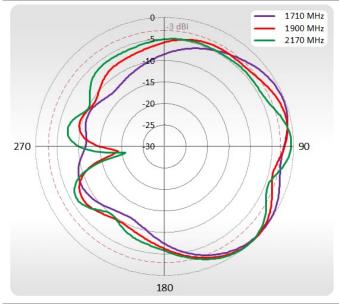
WI-FI Elevation



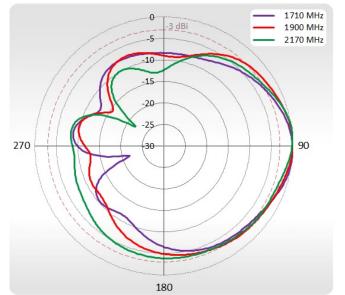
#### LTE PLOTS



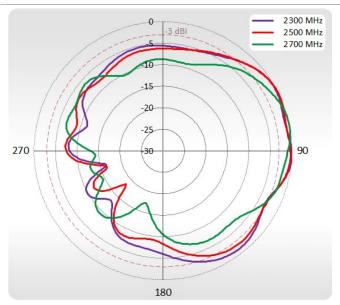




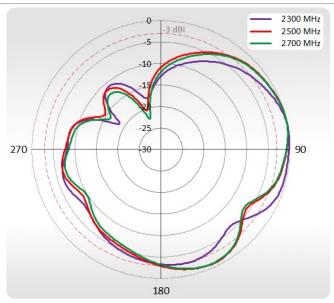




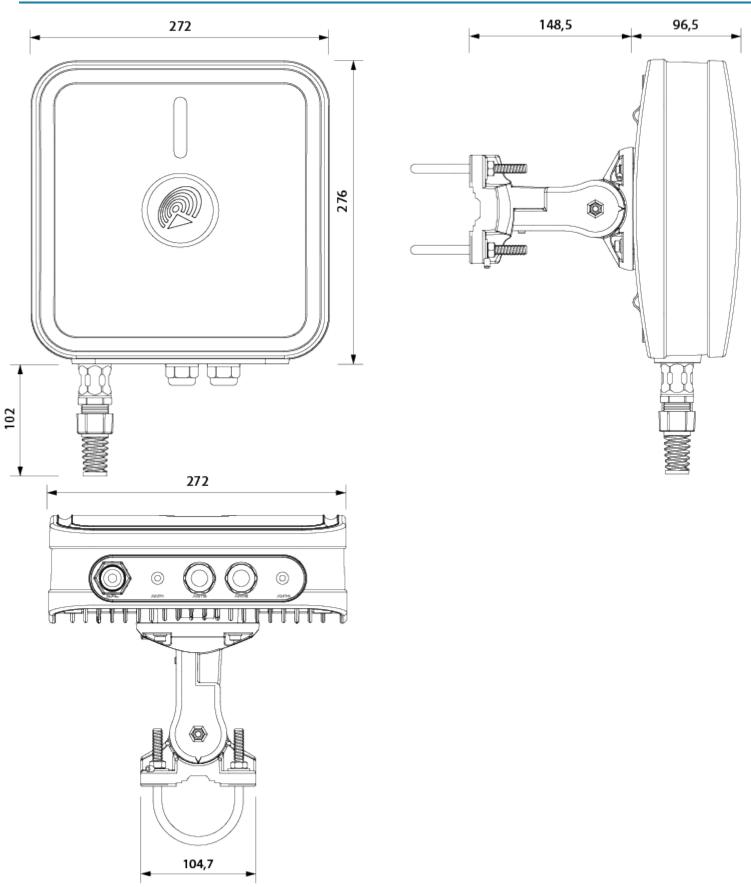
2300-2700 MHz Azimuth







DIMENSIONS



#### HEADQUARTER:

Wireless Instruments sp. z o.o. ul. Kościuszki 27 52-116 Iwiny POLAND <u>sales@quwireless.com</u> tel 1. +48 601 366 369 tel 2. +48 577 667 761 <u>www.quwireless.com</u>